

## Diamond mosaic stitch

Crochet pattern with crossed stitches #0028




## UK term | US term


Chain stitch – ch

Double crochet / Single crochet – dc / sc Half treble / half double crochet – h.tr / h.dc Treble / Double crochet – tr/dc Foundation chain: Multiples of 8 + 1

*Row 1:* skip 6ch, work 3 tr/dc in 7th ch, 2ch, skip 1ch back and work 3tr/dc in 5th ch (see pictures below),









\* 1ch, skip 7ch, work 3 tr/dc in 8th ch, 2ch, skip 1ch back and work 3tr/dc in 6th ch; rep from\*,

1dc/sc in last ch, turn.





*Row 2:* 9ch, \*work 1tr/dc into space under foundation ch between two squares, 7ch; rep from \*,

1 h.tr/h.dc in 1st ch of row below, turn.



*Row 3*: 4ch, 3 tr/dc in h.tr/h.dc below, 1ch, \*work 3 tr/dc in next space of 7ch, 2ch, skip

1tr/dc back and work 3tr/dc in first space of 7ch, 1ch; rep from\*,

work 3tr/dc + 1ch + 1tr/dc in 2nd ch of previous row, turn.








*Row 4*: 4ch, \*work 1tr/dc into space of 2 ch of square below, 7ch; rep from \*,

1tr/dc into space of 2 ch of square below, 3ch, 1dc/sc in 4th ch, turn.







*Row 5:* 1ch, work 3 tr/dc in space of 7ch, 2ch, skip 1tr/dc back and work 3tr/dc in space of 3ch,

\* 1 ch, work 3 tr/dc in next space of 7ch, 2ch, skip 1tr/dc back and work 3tr/dc in first space of 7ch; rep from\*,

1dc/sc in 1st ch of previous row, turn.



*Row 6:* 9ch, \*work 1tr/dc into space of 2 ch of square below, 7ch; rep from \*,

1 h.tr/h.dc in 1st ch of row below, turn.



*Repeat rows* 3 - 6 until you have reached your desired length.

## **Materials**


Fingering weight yarn, and crochet hook size 2.5 - 2.75 mm / C.

You may use any yarn of your choice, and a suitable hook.





100% Wool, right and wrong sides





## 100% Cotton

right and wrong sides

