



Materials

- Scheepjes Bamboo Soft, 50% Cotton / 50% Bamboo, 50 grams 170 meters, colors: 260, 265
- Crochet hook **2.5 mm (C)**

UK term | US term

Chain stitch = ch

Slip stitch = slt

Double crochet | **Single crochet** = dc/sc

Super extended tr | **dc** = Str / Sdc:

1. Yarn over and insert hook in the next stitch, yarn over and pull up a loop. You

now have three loops on your hook.

2. Yarn over and pull through the first loop on hook.

3. Yarn over and pull your first two loops through.

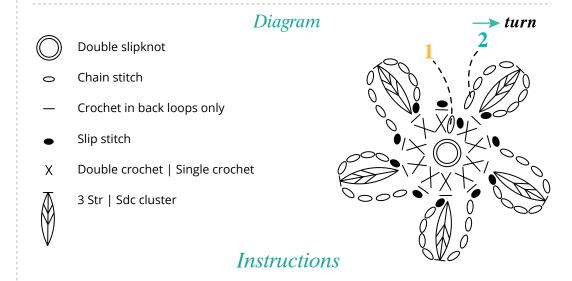
4. Yarn over and pull through the first loop on hook.

5. Yarn over again and pull through the remaining two loops.

3 Str | Sdc cluster = Cl:

make *3 incomplete Str / Sdc* stitches in the same <u>back loop</u> of dc / sc below, yarn over and pull through the all loops on hook.

For the <u>1 incomplete Str / Sdc</u>, crochet the first four steps of the Str / Sdc stitch (see above).



Round 1 (color 265):

Make double slipknot. Crochet 1 ch and 10 dc/sc in double slipknot, 1 slt in first ch, turn.

Round 2 (color 260):

* Make 4 chs, work 1 Cl + 4 chs + 1 slt in back loop of next dc/sc below, make 1 slt in back loop of next dc/sc below; rep from *, make 4 more times. Fasten off.

1

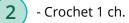


Step-by-step

- (color 265): Make double slipknot.

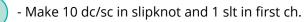








3





- Pull the yarn tail to tighten the knot and **turn**. 4



5 - Make 4 chs with next color of yarn.





7

- Work in back loops only.



- Work 1 Cl: make 3 incomplete Str / Sdc stitches in the same back loop of dc / sc below.





- Yarn over and pull through the all loops on hook.



9 - Crochet 4 chs.



10 - Make 1 slt in back loop the same dc/sc below and 1 slt in back loop of next dc/sc below.



